

iDod

Immigration Data on Demand **Customized For You**

Immigrants in the Kansas City and Oklahoma City Metro Areas

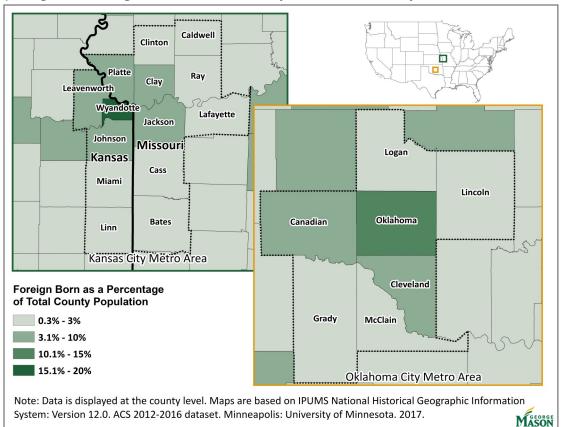


Figure 1. Immigrants in the Kansas City and Oklahoma City Metro Areas

2016 NUMBERS AT A **GLANCE**

- 42,228,200: Approximate number of immigrants* living in the U.S. (13% of the population
- 136,500: Approximate number of immigrants living in the Kansas City Metro Area (6% of the metro's population)
- 111,100: Approximate number of immigrants living in the Oklahoma City Metro Area (8% of the metro's population)

Immigrants in the Kansas City and Oklahoma City Metro Areas

Figure 1 shows how the immigrant population is distributed across the Kansas City Metro Area (which includes portions of Kansas and Missouri) and the Oklahoma City Metro Area. Wyandotte County in the Kansas City Metro Area has the highest percentage of foreign-born residents (16%) and Oklahoma County in the Oklahoma City Metro Area has the highest percentage of foreign-born residents (11%).

差 Figure 2. Poverty Rates Among Immigrants

Poverty		Kansas City Metro Area, MO-KS	Oklahoma City Motro Aroa, OK
Figure 2 shows that immigrants living in the		Kalisas City Metro Alea, MO-KS	Okianoma City Metro Alea, Ok
live at or above the poverty line compared to immigrants living in the Oklahoma City Metro Area.	Below Poverty Line	18%	21%
	At or Above the		
	At or Above the Poverty Line	82%	79%
	Estimated		
	Immigrant	135,083	109,442
	Population [†]		

 $\bar{}^{\tau}$ Excludes individuals who live in group quarters and those who are under the age of 18 with no family.

All analysis in this fact sheet is based on source data from the U.S. Census Bureau American Community Survey, 2012-2016 distributed through IPUMS-USA, University of Minnesota, www.ipums.org.

*Please note that the terms "immigrant" and "foreign born" are used interchangeably throughout this fact sheet. Foreign born refers to individuals who are not a U.S. citizen at birth or who were born outside the U.S., Puerto Rico or other U.S. territories and whose parents are not U.S. citizens. The foreign born may include naturalized U.S. citizens, Legal Permanent Residents, temporary residents, refugees and asylees, and others. Additionally, native born includes those who are U.S. citizens at birth, those born in the United States, Puerto Rico, or other U.S. territories, and those born abroad to a parent who is a U.S. citizen.



iDod

Educational Attainment Figure 3 shows that immigrants

living in the Kansas City Metro Area

are better educated compared to

immigrants living in the Oklahoma

City Metro Area. Thirty-two percent

of foreign-born individuals living in

the Kansas City Metro Area have a

Bachelor's degree or higher, which

is much higher compared to immigrants living in the Oklahoma

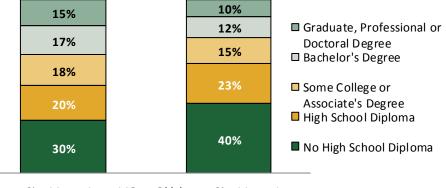
City Metro Area (22%).

Immigration Data on Demand Customized For You

Immigrants in the Kansas City and Oklahoma City Metro Areas

🗲 Figure 3. Educational Attainment Among Immigrants

Foreign-Born Individuals, Age 25+



Kansas City Metro Area, MO-
KSOklahoma City Metro Area,
OKEst. Pop. = 112,142Est. Pop. = 88,369

Figure 4. Personal Income Among Immigrants

Foreign-Born Individuals in the Labor Force and Employed Full-Time, Age 16+


	Kansas City Metro Area, MO-KS	Oklahoma City Metro Area, OK
Less than \$40,000	57%	66%
\$40,000 to \$74,999	25%	22%
\$75,000 and Greater	18%	12%
Estimated Immigrant Popula- tion (Ages 16+)	60,227	47,973

Personal Income

Figure 4 shows that immigrants living in the Kansas City Metro Area are less likely to earn less than \$40,000, and reported earning higher median personal incomes (\$33,455) compared to immigrants living in the Oklahoma City Metro Area (\$30,414).

Figure 5. English Proficiency Rates Among Immigrants

Foreign-born individuals Ages 5+



Kansas City Metro Area, MO-KS

Oklahoma City Metro Area, OK

Est. Pop. = 135,416

Est. Pop. = 110,614

English Proficiency

Figure 5 shows that immigrants living in the Kansas City Metro Area reported higher rates of English proficiency (speak only English or speak English very well) compared to immigrants in the Oklahoma City Metro Area.



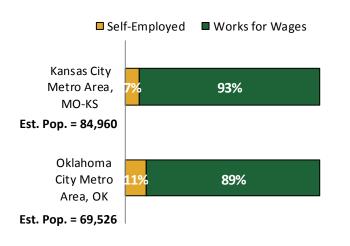
iDod

Immigration Data on Demand Customized For You

Immigrants in the Kansas City and Oklahoma City Metro Areas

Figure 6. Self-Employment Rates Among Immigrants

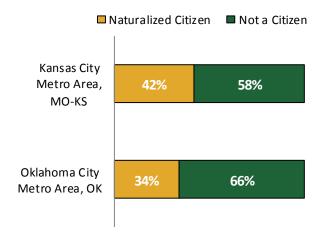
Foreign-Born Individuals in the Labor Force and Employed, Age 16+



Self-Employment

Figure 6 shows that immigrants living in the Kansas City Metro Area reported lower rates of self-employment (7%) compared to immigrants living in the Oklahoma City Metro Area (11%).

📂 Figure 7. Citizenship Status of Immigrants



Citizenship Status

Figure 7 shows that 42 percent of immigrants living in the Kansas City Metro Area are naturalized citizens, which is higher compared to immigrants living in the Oklahoma City Metro Area (34%). However, the percentages of naturalized citizens in both metro areas are lower than that in United States (47%).

ABOUT THE INSTITUTE FOR IMMIGRATION RESEARCH

The IIR works to refocus the immigration conversation among academics, policy-makers and the public, including the business community and media, by producing and disseminating unbiased and objective, interdisciplinary academic research related to immigrants and immigration to the United States. The Institute for ImmigrationResearch is a joint venture between George Mason University and the Immigrant Learning Center, Inc. (ILC) of Massachusetts. To learn more about the Institute for Immigration Research call (703) 993-5833, email <u>iir@gmu.edu</u>, or visit us online at iir.gmu.edu.

IMMIGRATION DATA ON DEMAND (iDod)

iDod Immigration Data on Demand

The iDod service is offered free of charge to help individuals and institutions examine the immigrant populations of their particular geography. Recipients of this data will see how immigrants provide vital contributions to the economy and society of the U.S. Ultimately, the goal of the iDod project is to create collaborations and connect people with data of interest on immigrant populations from their particular geographic region or economic sector.